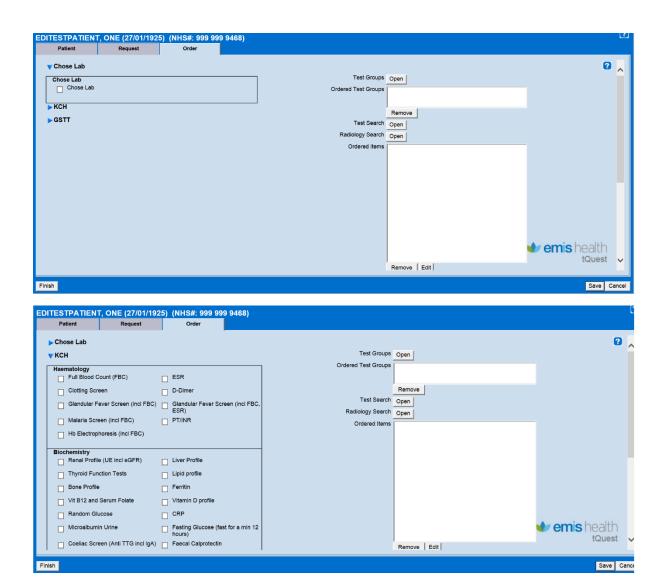

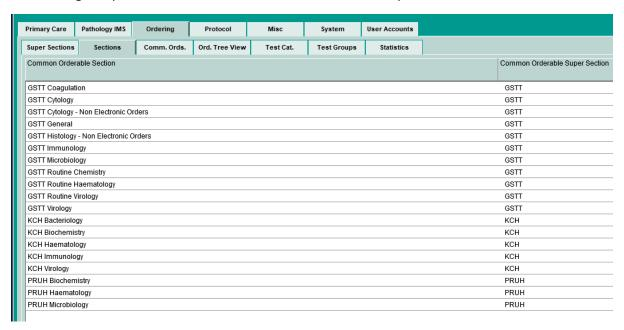
## Configuring tQuest for GP practices served by GSTT and KCH laboratories



In order to distinguish between the two catalogues, 'Super Sections' are set up in tQuest called **GSTT** and **KCH**. This will mean that each catalogue is physically separate on the ordering screen. A dummy orderable called 'Chose Lab' is set up and added to a dummy 'Super Section' Chose Lab. This allows the test requester to select which test catalogue they want.



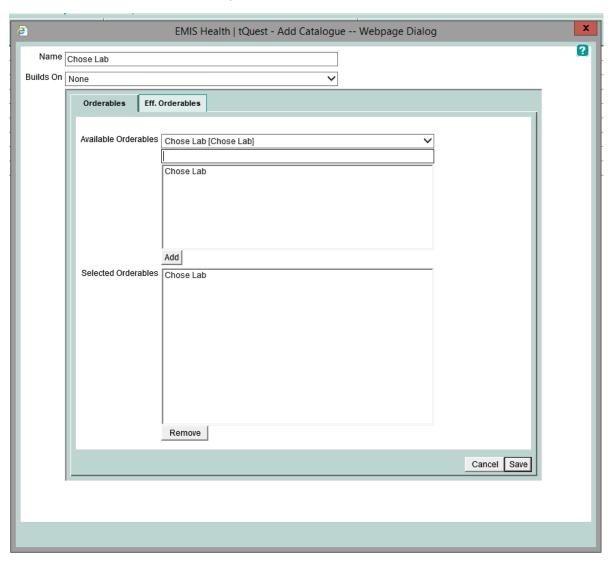
The existing discipline 'sections' can be added to the relevant 'Super Section'

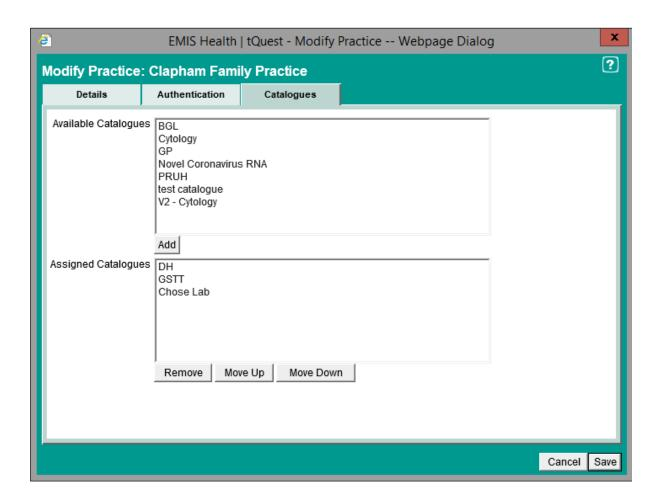


The Chose Lab orderable needs to be added to the Chose Lab Section.



A separate catalogue will need to be built to display the 'Chose Lab' items, and this is only added to those locations who can access multiple laboratories.





In order to allow the requester to select the correct test from the search, every orderable 'Requesting Description' will need to be prefixed to show which laboratory the item is set up for.

